

# Site C Employment by Month: February 2025

# **February Highlights**

- The following numbers are the total workforce numbers and include workers working off the
  dam site area, workers working from home and/or workers who may have been on site at any
  one time in that month, who may have been on days off for other periods of time. Not all
  workers listed below were on site or in camp at one time.
- As major milestones are completed, we expect total employment will continue to trend downward until the project is completed in 2025.
- The latest employment statistics show that there were 1,604 total workers on the Site C project in February 2025.
- Of the total workers, 1,284 were from British Columbia, or 80%.
- There were 221 workers on site from the Peace River Regional District that's 21% of the construction and non-construction contractor's workforce.

Site C Employment Statistics – February 2025				
	# of total Workers	# of B.C. primary residents	% of B.C. workers	# (and %) of Peace River Regional District primary residents
Construction and non- construction contractors <sup>1</sup> Excludes work performed outside of B.C. (e.g., manufacturing)	1,029	773	75%	221 (21%)
Engineers and project team <sup>2</sup>	575	511	89%	
Total workforce	1,604	1,284	80%	

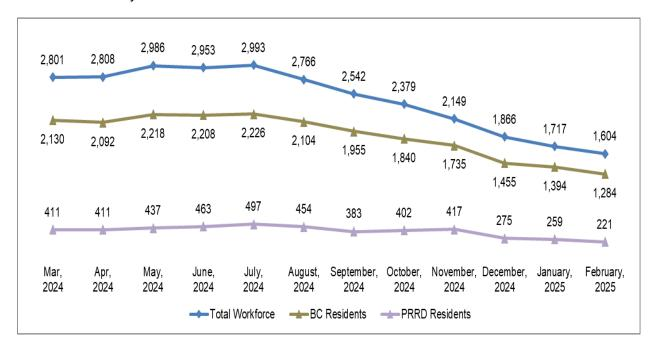
<sup>1</sup> Construction and non-construction contractors includes work performed on Site C dam site, transmission corridor, reservoir clearing area, public roadwork, worker accommodation and services.

<sup>2</sup> Engineers and project team are comprised of both onsite and offsite workers. The project team includes BC Hydro construction management and other Site C project staff. An estimate is provided where possible if primary residency is not given.



## **Annual trending**

As with any construction project, the number of workers — and the proportion from any particular location — will vary month-to-month and also reflects the seasonal nature of construction work.



## **Apprentices**

As with any construction project, the number of apprentices will vary depending on the type work being performed. As construction progresses, there will be additional opportunities for apprentices on the project. The number of apprentices employed on the project decreased from 89 in January 2025, to 77 during the month of February 2025.

#### International workers

For some of the major project components of Site C, BC Hydro has contracted with companies who have substantial global expertise. During the month of February 2025, there were no workers in specialized positions working for Site C construction and non-construction contractors, who were subject to the Labour Market Impact Assessment process under the federal Temporary Foreign Worker Program. Additionally, there were sixteen (16) management and professionals working for Site C construction and non-construction contractors through the federal International Mobility Program.

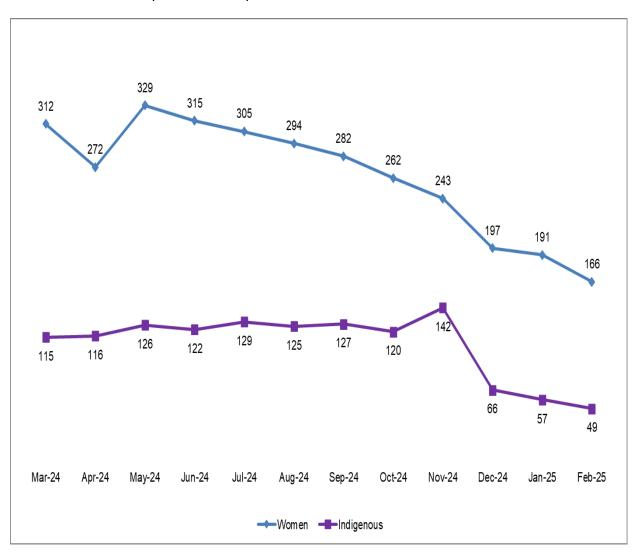


## Indigenous

There were 49 Indigenous people working for Site C. The number of Indigenous people was provided by on-site construction and non-construction contractors that have a contractual requirement to report on Indigenous inclusion in their workforce. Workers voluntarily self-declare their Indigenous status to their employer.

#### Women

There were 166 women working for Site C construction and non-construction contractors. The number of women was provided by on-site construction and non-construction contractors that have a contractual requirement to report on the number of women in their workforce.

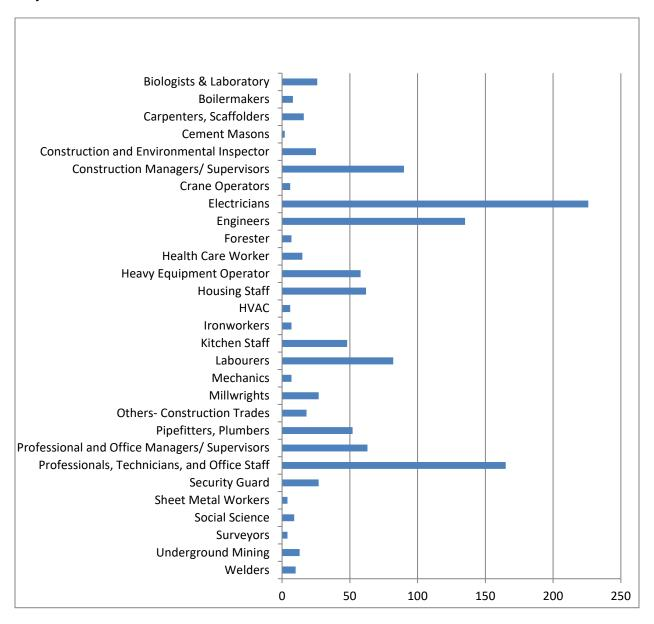




# Site C construction and non-construction contractors' job groupings (February 2025)

The table below shows<sup>3</sup> the latest Site C construction and non-construction contractors numbers<sup>4</sup>, broken down by job groupings. As with any construction project, the number and type of workers will vary due to the seasonal nature of construction work and the type of work performed.

The data below is reflective of construction and non-construction contractors that are required to provide job classification data. Job classification data not required by contractors is also noted. Data provided by Site C contractors are subject to revision. Data not received by project deadline may not be included in the numbers.



<sup>&</sup>lt;sup>3</sup> Employment numbers are direct only and do not capture indirect or induced employment.

Construction and non-construction contractors includes work performed on Site C dam site, transmission corridor, reservoir clearing area, public roadwork, worker accommodation and services, and office staff.